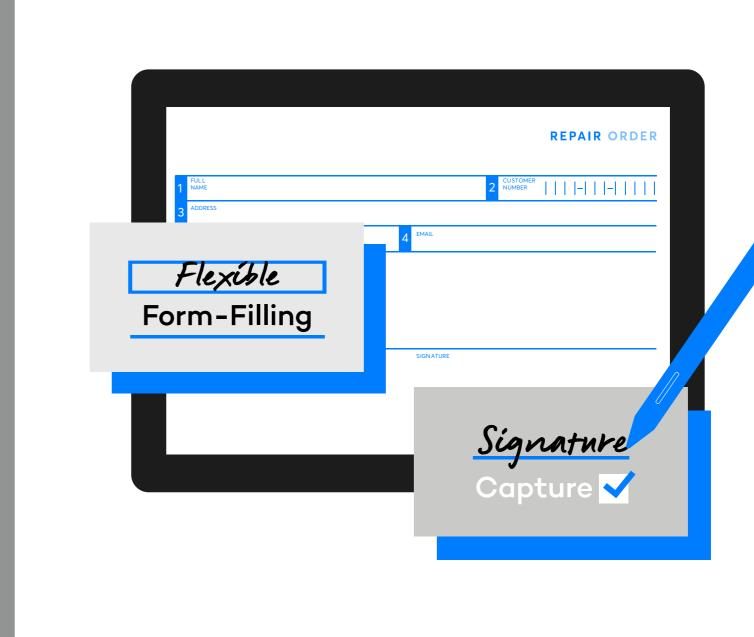
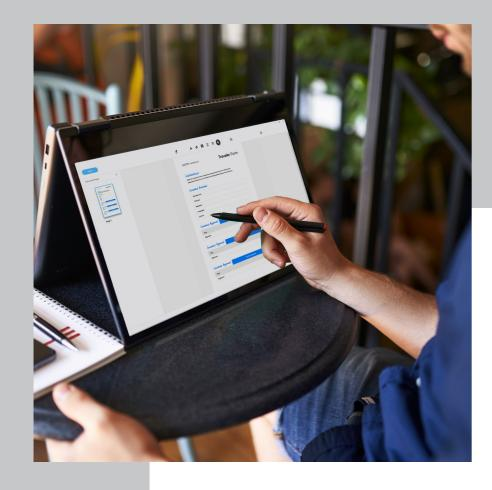
#### **Data Sheet**

# sign pro PDF 100% digital workflows



Wacom® for Business





#### sign pro PDF API

The easy way to integrate handwritten electronic signatures into document workflows.



#### sign pro PDF App

A stand-alone app for adding handwritten electronic signatures to digital documents.

## Why sign pro PDF? Flexible e-signatures

Signing your name is still the most natural and meaningful way for anyone to provide consent or confirm important decisions. But to maintain process efficiency in our computercentric society, it's time to make signatures digital.

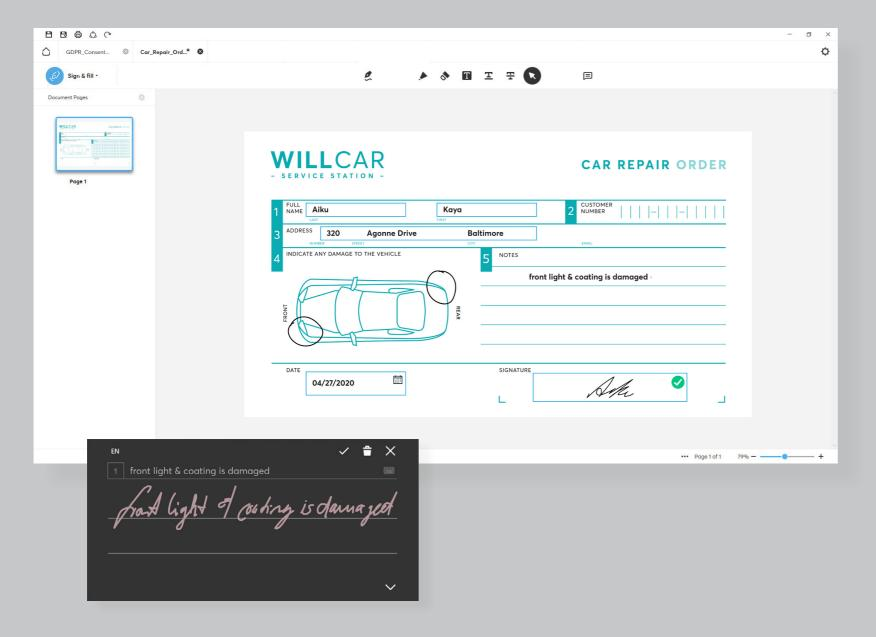
#### Sign by hand, digitally

Within many organizations, important workflows can only be completed with a handwritten signature, captured using pen and paper. This slows down processes, especially when working remotely. The sign pro PDF software family digitizes the capture of these handwritten signatures.

sign pro PDF is a professional solution for adding handwritten signatures and text to digital documents. It enables anyone to sign documents and complete forms with a digital pen, eliminating the need to print, scan and send paper documents. What's more, signatures captured using sign pro PDF are secure and legally binding.

Wacom<sup>®</sup> for Business

# sign pro PDF Key functionality



1 Flexible form-filling

Using paper forms in workflows wastes time and money because of the physical printing, scanning, mailing and archiving it requires. sign pro PDF enables fast and easy form-filling and annotation in any situation, using a pen-enabled device or a keyboard.

2 Handwriting recognition

The state-of-the-art handwriting recognition built into sign pro PDF ensures maximum flexibility, enabling form-filling in any situation, even if the user can't access a keyboard.

3 Freehand annotation

The sign pro PDF App also allows users to add handwritten notes to their documents. This can be important when dealing with complex topics, if changes need to be made, or significant points emphasized.

4 Signature capture and encryption

sign pro PDF enables the capture of handwritten electronic signatures using a pen-enabled device. For the user, the experience is just as comfortable, natural and meaningful as signing with pen and paper. For the workflow owner, the process is quick and easy. But it's also secure because the signature is biometrically accurate, and protected by built-in encryption as it is created. This also helps ensure that each signature is legally binding.

Wacom<sup>®</sup> for Business


### sign pro PDF Use cases

- Capturing GDPR consent (doctors, dentists, retail, etc.)
- Signing contracts (bank, insurance broker, etc.)
- Documenting work (maintenance/repair approvals, logistics)
- Recording patient treatment consent (hospitals, clinics, etc.)
- Securing legal consent (power of attorney, tax return submission, etc.)




#### In-person workflows

sign pro PDF provides a programmatic way for organizations to add handwritten electronic signatures to their existing workflows, with minimum integration effort. It's ideal for customer-facing workflows within financial services, healthcare, tourism, hospitality, and government.



#### Remote signing workflows

sign pro PDF provides a straightforward way to enable remote workers to add handwritten signatures to digital documents using a pen-enabled device and the standalone sign pro PDF App, or from their existing applications via the sign pro PDF API. As a result, employees can continue signing off on decisions and contracts from home, without the hassle and expense of managing paper, or changing familiar workflows.



#### Replacing cloud-based signatures

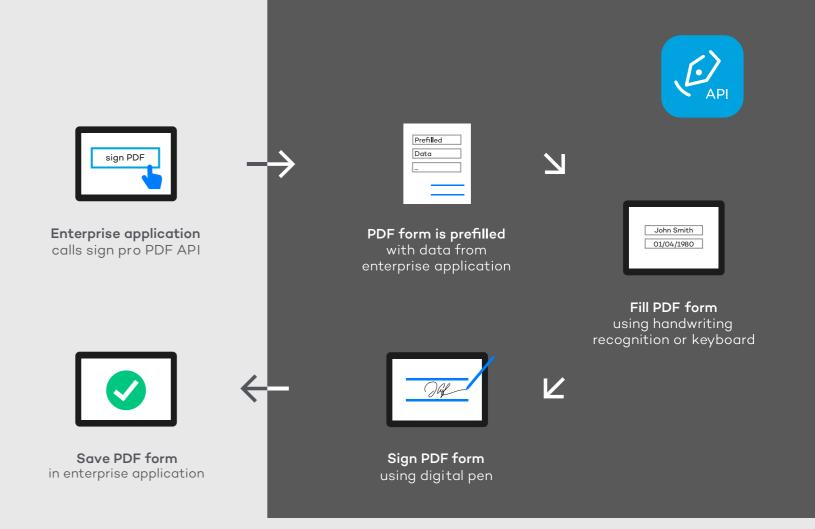
Using cloud-based digital signatures makes processes more complex. They involve more integration work and are run by external vendors who control the user experience. This means more vendor management work and, in most cases, high costs. sign pro PDF API enables handwritten eSignatures within existing workflows, with minimal integration effort. Organizations retain control of the user experience, and don't require complex, expensive cloud-based digital signature solutions.

Wacom<sup>®</sup> for Business

# Sign within workflows sign pro PDF APÍ

#### Your benefits

- Adds secure handwritten electronic signatures to existing applications and workflows.
- Lightweight, tailored integration is all that is required.
- Reduces process effort by eliminating the creation, management and archiving of paper forms.
- Offers easy document customization via the authoring mode that allows form-building via Json or text tags.
  - Can make the expense and complexity of a cloud-based digital signing platform unnecessary.
  - Retains the familiar, natural and trusted handwritten signing experience.



Organizations use sign pro PDF
API to add handwritten input from
existing applications such as CRM,
ERP, or contract management - costeffectively, easily and with no data
compliance issues.

This helps businesses increase process efficiency by removing the need to print, sign, process and archive paper forms, and complete them electronically instead. In addition, enabling handwritten electronic signatures can allow some organizations to replace complex and expensive cloud-based digital signature systems.

## sign pro PDF Version overview

#### sign pro PDF App:

For when you want to add handwritten electronic signatures to documents, right out of the box.


#### sign pro PDF API:

For when you want to add handwritten electronic signatures, annotation and form-filling to your workflows with minimum integration effort.

	API		Арр	
			<b>É</b>	i i i i i i i i i i i i i i i i i i i
Version number	4.1	4.1	3.5	3.5
OS Requirements	Windows 7 or later	Windows 7 or later	iOS 11 or later	Android OS 4.2.2 or later
Features				
Workflow integration	✓	_	_	_
Signature capture	<b>✓</b>	✓	<b>✓</b>	✓
Freehand annotation	<b>✓</b>	✓	<b>✓</b>	✓
Form-filling with keyboard	✓	<b>✓</b>	<b>✓</b>	<b>✓</b>
Form-filling with handwriting recognition	✓	✓	_	_
PDF form authoring	<b>✓</b>	✓	_	-
Document library	_	✓	_	_
ISO signature support	✓	✓	_	_
Signature encryption	<b>✓</b>	✓	_	_
Pen compatbility				
Wacom devices	Wacom Signature Pads (STU), Pen Displays (DTU), Pen Tablets (CTH/CTL)	Wacom Signature Pads (STU), Pen Displays (DTU), Pen Tablets (CTH/CTL)	Apple iPad + Bamboo Stylus Fineline, Fineline 2, Intuos Creative Stylus, Creative Stylus 2	_
Third-party devices	Pen-enabled Windows devices by e.g. Asus, Dell, HP, Lenovo, Toshiba	Pen-enabled Windows devices by e.g. Asus, Dell, HP, Lenovo, Toshiba	Apple iPad + Apple Pencil	Any Android devices with built-in stylus
Languages	English, German, Spanish, French, Italian, Japanese, Korean, Dutch, Polish, Brazilian Portuguese, Russian, Chinese (T), Chinese (S)			

Wacom\* for Business

# More human



# More digital



#### Japan (HQ)

For more information please contact: Wacom Co., Ltd. · Sumitomo Fudosan Shinjuku Grand Tower 31F, 35F, 8-17-1 Nishi-Shinjuku, Shinjuku-ku, Tokyo 160-6131, Japan forbusiness@wacom.co.jp · 03-5337-6704




#### Americas

For more information please contact / Pour de plus amples informations, veuillez contacte / Para obtener información adicional, póngase en contacto con: Wacom Technology Corporation · 1455 NW Irving Street, Suite 800 | Portland, OR 97209 USA esign@wacom.com · 1-503-525-3100



#### Europe, Middle East and Africa

For more information please contact / Pour de plus amples informations, veuillez contacte / Para obtener información adicional, póngase en contacto con: Wacom Europe GmbH · Völklinger Straße 1, 40219 Düsseldorf, Germany solutions@wacom.eu · +49 211 385 48 0





For more information please contact:

#### China

Wacom China Corporation · 518, West Wing Office, China World Trade Center, No. 1 Jianguomenwai Avenue, Chaoyang District, Beijing 100004, China e-signature@wacom.com · 400-810-5460

#### Hong Kong

For more information please contact:

Wacom Hong Kong Ltd. · Unit 1610, 16/F, Exchange Tower, 33 Wang Chiu Road
Kowloon Bay, Hong Kong
e-signature@wacom.com · +852 2573 9322



#### **Australia**

For more information please contact:

Wacom Australia Pty. Ltd. · Ground floor, Building 1, 3 Richardson Place,
North Ryde, NSW, 2113, Australia

Contactapbs@Wacom.com · +61 2 9422 6730

#### Korea

For more information please contact:

Wacom Korea Co., Ltd. · Rm #1211, 12F, KGIT Sangam Center, 402 Worldcup
Bukro, Mapo-gu, Seoul 03925, Korea

Contactapbs@Wacom.com · 080-800-1231

#### Singapore

For more information please contact:

Wacom Singapore Pte. Ltd. · 5 Temasek Boulevard, #12-09, Suntec Tower Five,
Singapore 038985, Contactapbs@Wacom.com · (503) 525-3100

#### India

For more information please contact:

Wacom India Pvt. Ltd. · 426, Tower B, DLF Building Jasola District Centre,

Mathura Road, New Delhi 110025 India, Contactapbs@Wacom.com

Customer Support: 000-800-100-4159, +91-11-47239412

#### wacom.com/for-business

© 2020 Wacom Co., Ltd.